Ocean Dial Asset Management

India Capital Growth Fund

India Capital GROWTH FUND

JUNE 2019

Monthly commentary

Net Asset Value

The Net Asset Value (NAV) per share as at 30 June 2019 was 97.02 pence. In June the NAV was down 5.1% in Sterling terms, whilst the BSE MidCap TR Index was down 1.0%, delivering an under performance against the notional benchmark of 4.1%. In local currency terms, the NAV was down 5.8% for the month.

Portfolio update

Positive contribution to the portfolio's performance came from Motherson Sumi Systems (up 5.7%), PI Industries (up 3.1%) and City Union Bank (up 2.9%). Negative contribution came from Jammu & Kashmir Bank (down 32.2%), Yes Bank (down 26.4%) and Jain Irrigation (down 48.3%).

Market and economic update

Indian equity markets corrected in June. The BSE Sensex TR and BSE MidCap TR indices fell 0.5% and 1.8% respectively (in Indian Rupees terms). This was on the back of concerns owing to the late onset of the monsoon, which has since arrived, and challenges concerning the ongoing "liquidity squeeze" in the shadow banking sector, as further downgrades from the rating agencies (on specific companies' credit) undermines confidence. Foreign institutional investors and domestic institutions were net buyers to the tune of US\$149m and US\$523m respectively over the month. The Indian Rupee appreciated by 1.0% against the US Dollar and 0.8% against the Pound Sterling.

In the June meeting, the Monetary Policy Committee of the Reserve Bank of India (RBI) cut headline interest rates by 25 basis points to 5.75% for the third time in just four months, and changed its stance from "neutral" to "accommodative". Furthermore the RBI revised down the FY20 growth forecast to 7.0% from 7.2%. Since consumer price inflation is well under 4%, the market expects further rate cuts. However the extent of further monetary loosening is likely to be affected by the outcome of the monsoon rains. Nonetheless, 10 year Government bond yields reached a 19-month low of 6.8%.

India's current account deficit (CAD) for March quarter stood at US\$4.60bn or 0.7% of gross domestic product against US\$17.7bn, or 2.7% of GDP in the previous guarter. The lower trade deficit came about on the back of higher exports combining with lower oil and non-oil imports. Overall, the balance of payments clocked a US\$14.2bn surplus in the fourth quarter after 12 months of deficit, as oil prices stabilised combined with an overall improvement in the capital account.

Investment objectives

To provide long term capital appreciation by investing predominantly in listed mid and small cap Indian companies. Investments may also be made in large cap Indian companies where the Fund Manager believes long-term capital appreciation will be achieved. The Company may hold liquid assets (including cash) pending deployment in suitable investments. It is the Company's declared policy not to hedge the exposure to the Indian Rupee.

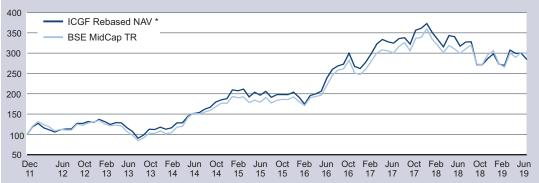
Portfolio statistics

Fund size	£109.2m
No of holdings	36
Top 20 holdings	68.7%
Dividend Yield (TTM)	0.8%
Median market cap.	US\$1.09bn
NAV per share (p)	97.02
Share price (p)	85.00

Key facts

Fund Manager	David Cornell
Fund Adviser	Gaurav Narain
Adviser start	31 December 2011
Launch date	22 December 2005
Listing	LSE Main Market
Domicile	Guernsey
NAV publication	Monthly
NAV estimate	Daily

Rebased NAV Performance since 31 December 2011 (all £)



Source: Ocean Dial Asset Management Limited, Bloomberg

NAV Performance (%)

	1m	3m	YTD	1yr	3yr	5yr
ICGF Rebased NAV (£)*	-5.11	-7.42	-4.56	-10.24	19.33	87.54
ICGF NAV (£)	-5.11	-7.42	-4.56	-10.24	16.44	61.39
BSE MidCap Index Total Return (£ adjusted)	-1.05	-0.72	-2.42	-0.27	35.12	95.91

^{*}The Rebased NAV is the fairest representation of the Manager's performance across all periods excluding the dilutive effect of the new ordinary shares issued on 8 August 2016 following the exercise of subscription share rights.

Capital structure and fees

Ordinary Shares in issue 112,502,173

Annual management fee 15% of AUM

Performance fee

There is no performance fee pavable

Ocean Dial Asset Management

India Capital Growth Fund

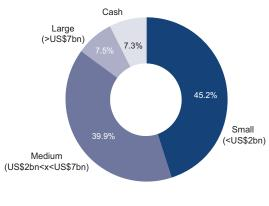
India Capital GROWTH FUND

JUNE 2019

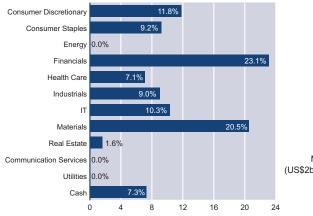
Top 20 equity holdings

Holding	Sector	% of portfolio
Federal Bank	Financials	5.7%
City Union Bank	Financials	5.2%
Tech Mahindra	Information Technology	4.7%
NIIT Technologies	Information Technology	4.5%
Kajaria Ceramics	Industrials	4.0%
PI Industries	Materials	3.9%
Divi's Laboratories	Health Care	3.6%
Jyothy Laboratories	Consumer Staples	3.5%
Berger Paints India	Materials	3.3%
IDFC Bank	Financials	3.2%

Holding	Sector	% of portfolio
Ramkrishna Forgings	Materials	3.1%
Welspun India	Consumer Discretionary	3.0%
Motherson Sumi Systems	Consumer Discretionary	2.8%
Indusind Bank	Financials	2.8%
Aurobindo Pharma	Health Care	2.7%
The Ramco Cements	Materials	2.6%
Exide Industries	Consumer Discretionary	2.6%
Radico Khaitan	Consumer Staples	2.6%
Emami	Consumer Staples	2.5%
Essel Propack	Materials	2.5%



Portfolio analysis by sector Portfolio analysis by market capitalisation





Regulatory information

The information in this document does not constitute or contain an offer or invitation for the sale or purchase of any shares in the Fund in any jurisdiction, is not intended to form the basis of any investment decision, does not constitute any recommendation by the Fund, its directors, agents or advisers, is unaudited and provided for information purposes only and may include information from third party sources which has not been independently verified. Interests in the Fund have not been and will not be registered under any securities laws of the United States of America or its territories or possessions or areas subject to its jurisdiction, and may not be offered for sale or sold to nationals or residents thereof except pursuant to an exemption from the registration requirements of the U.S. Securities Act of 1933, as amended (the "Securities Act"), and any applicable state laws. While all reasonable care has been taken in the preparation of this document, no warranty is given on the accuracy of the information contained herein, nor is any responsibility or liability accepted for any errors of fact or any opinions expressed herein. Past performance is not a guide to future performance and investment markets and conditions can change rapidly. Emerging market equities can be more volatile than those of developed markets and equities in general are more volatile than bonds and cash. The value of your investment may go down as well as up and there is no guarantee that you will get back the amount that you invested. Currency movements may also have an adverse effect on the capital value of your investment. Investing in a country specific fund may be less liquid and more volatile than investing in a diversified fund in the developed markets. This Fund should be seen as a long term investment and you should read the Prospectus whilst paying particular attention to the risk factors section before making an investment. Please refer to the Prospectus for specific risk factors. Where reference to a specific Class of security is made, it is for illustrative purposes only and should not be regarded as a recommendation to buy or sell that security. Market index information shown herein such as that of the S&P BSE Mid Cap Total Return Index is included to show relative market performance for the periods indicated and not as standards of comparison, since indices are unmanaged, broadly based and differ in numerous respects from the Fund. This document is issued by Ocean Dial Asset Management Limited and views expressed in this document reflect the views of Ocean Dial Asset Management Limited and its Mumbai based affiliated company and advisor, Ocean Dial Advisers Private Limited as at the date of publication. This information is for the use of intended professional and institutional investor recipients only and may not be reproduced, redistributed or copied in whole or in part without the express consent of Ocean Dial Asset Management Limited. Ocean Dial Asset Management Limited is authorised and regulated by the Financial Conduct Authority in the United Kingdom. Registered office 13/14 Buckingham Street, London WC2N 6DF.

Fund adviser



Gaurav Narain joined the Group in November 2011, having been immersed in the Indian equity markets for the previous 21 years. He has held senior

both a fund manager positions as and an equities analyst in New Horizon Investments, ING Investment Management India and SG (Asia) Securities India. He holds a Masters degree in Finance and Control and a Bachelor of Economics degree from Delhi University.

Investment Philosophy

The investment manager believes that in India, optimal returns will be generated over time by investing in companies that are well placed to benefit from the structural growth potential of the Indian economy, combined with the highest quality of management best able to exploit this opportunity. The fund uses a consistent and disciplined bottom up stock picking process to select investments from our best ideas, unconstrained by a benchmark.

Other advisers

Administrator

Apex Fund Services (Guernsey) Limited

Broker

Shore Capital Stockbrokers Limited

Registrar and CREST Agent Neville Registrars Limited

Board

Elisabeth Scott (Chairman) John Whittle Peter Niven

Manager

Ocean Dial Asset Management Limited, 13/14 Buckingham Street London WC2N 6DF Tel +44 20 7068 9870 Fax +44 20 7068 9889