

Investment Funds

Issuer Sponsored

22 July 2019

House Stock Current price 82p



Source: Company Data, Morningstar

Code	IGC
NAV	97.4
Discount	14%
Mkt Cap	£93.8m
As at 17 July 2019	

This material is considered to be a marketing communication and accordingly it has not been prepared in accordance with legal requirements designed to promote the independence of investment research nor is it subject to any prohibition on dealing ahead of the dissemination of investment research. This material is issuer-sponsored and has been prepared pursuant to an agreement between Shore Capital and the issuer in relation to the production of research.

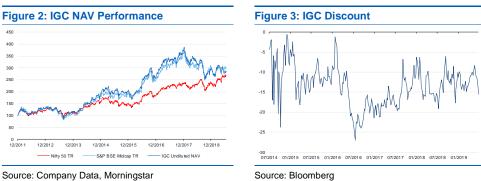
India Capital Growth Fund +

Capitalise on secular growth

The re-election of the NDA led by Narendra Modi sets the stage for continuity of policy and implementation of further reforms. While the Indian economy faces short-term headwinds, the secular growth prospects justify higher valuations. Gaurav Narain, the portfolio advisor of India Capital Growth Fund (IGC), believes that IGC's portfolio of midcap stocks is well positioned to benefit from India's growth. The underlying aggregate portfolio earnings for IGC have compounded at 22% in INR terms since FY 2015 and Narain expects earnings for portfolio companies to grow by 27% this year. While recent performance has been relatively weak, the valuations of portfolio companies are at a level, where IGC has typically outperformed large-cap indices such as the Nifty, in the past.

Mid-cap stocks recent underperformance creates an opportunity

Over the last five years, the S&P BSE MidCap Index delivered an annualised total return of 15.2% vis-a-vis annualised total returns of 14.6% for the large cap Nifty Index. In 2018 and 2019 mid and small cap stocks in India have underperformed the large cap index significantly. Consequently, valuations of mid-cap stocks are now at levels, which are well below their long-term average valuation. The Indian economy faces significant headwinds in the short-term but given the long-term growth prospects investors are likely to be rewarded for gradually increasing their exposure to mid-cap stocks in India.



IGC's long-term record impacted by a period of poor performance

The annualised return for the diluted NAV for IGC has been 9.7% over the last five years, while the undiluted NAV performance, which is a better measure of returns for long term shareholders, has been 13% (All figures in GBp terms). The recent underperformance of IGC creates a long-term opportunity, in our opinion, with the portfolio trading at a steep discount, in terms of valuations, to the MidCap Index, despite stronger earnings growth prospects. Narain believes that infrastructure spending by the government should help restart a capex cycle and boost India's long-term economic growth potential. With muted inflationary pressures, declining interest rates should help that process.

Research analyst

Sam Banerjee 0207 601 6629 sam.banerjee@shorecap.co.uk

India Capital Growth Fund⁺ (IGC)

Conference call with IGC at 12pm on Tuesday 23 July 2019

Stock specific issues have caused near term performance to dip. Longer term performance remains robust, whilst outlook on India suggests an opportunity emerging. We will be hosting a conference call with Gaurav Narain, portfolio advisor to IGC, to talk about the stock specific issues and the emerging opportunity at **12 noon, on Tuesday 23 July 2019.**

Dial in- details are provided below

We will be using LoopUp for the call

First, click: https://meet.loopup.com/I3Hjf9i

Know who's on and who's speaking

LoopUp calls your phone - no need to dial in

And view when the leader shares their screen

Or, if you are offline, dial in:

(by joining, you agree to the privacy policy at loopup.com)

Guest Dial-in Code: 1287561#

Additional dial-in numbers:

India, Mumbai (Local): +91 22 6150 1508

UK: 0800 279 9518

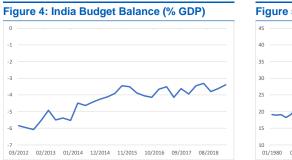
UK (Local): +44 20 3655 9505

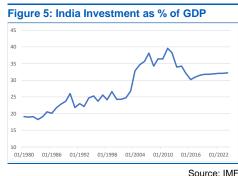
USA (Local): +1 (312) 380 0428



A growth-focused portfolio

While the Indian economy has slowed down, equity markets tend to be forward looking. We believe the economy is likely to get a major investment boost as the focus on improving India's infrastructure continues without any disruption. Prime Minister Narendra Modi's Bharatiya Janata Party has pledged cash handouts to farmers, investment to build roads, railways and other infrastructure. The focus will be to boost manufacturing significantly increase India's exports. The government continues to show a desire to keep the federal budget deficit under control though the overall fiscal condition remains somewhat fragile.





Source: Bloomberg

Although India's economic growth has slowed down recently, we believe that this can be partly attributed to the structural changes that have been introduced in the Indian economy such as the introduction of the Goods and Services Tax (GST). Demonetisation was another headwind which have affected growth. In addition, the banking sector has been trying to come to grips with the issue of non-performing loans for which provisioning in the past had been inadequate.



Source: Organisation for Economic Co-operation and Development (OECD)

All of these have caused GDP growth to decline but the OECD does expect the Indian economy to re-accelerate. Capacity utilisation is running at a level where we expect the investment cycle to accelerate. As we can see in figure 6, India's per capita GDP is at a level where it should continue to experience robust growth over the next several decades.



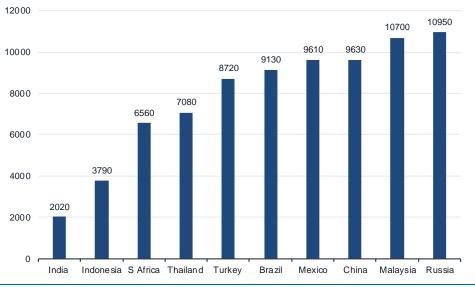
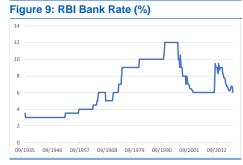


Figure 7: Emerging Market per capita GDP (US\$, 2018)

Source: IMF

There has been a structural decline in the inflationary pressures facing the Indian economy as well. We believe that the decline in inflationary pressures will allow the Reserve Bank of India (RBI) to decrease interest rates substantially, supporting economic growth and boosting the attractiveness of Indian equities, especially for domestic investors



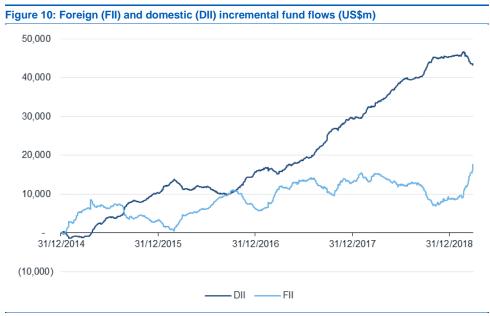


Source: Reserve Bank of India

Indian equity markets are trading at a substantially higher valuation than other emerging markets. We would argue that this comparison is somewhat misleading, given the composition of India's indices. In addition, India is a capital-controlled economy and relative valuations vis-à-vis other emerging markets is somewhat irrelevant for the domestic investor. We believe the domestic flows into equity mutual funds are likely to remain strong. Following the introduction of the Real Estate Regulation Act (RERA) the incentive to speculate in real estate has been significantly diminished. The government is discouraging investment into assets like gold. The reduction in interest rates will cause domestic investors in India to further pivot towards equities. This implies that while Indian equity markets are more vulnerable to downside risks from a relative valuation perspective, the buy on the dip mentality that has now been ingrained into the Indian domestic investor is likely to create relatively shallow corrections unless this is conviction of the domestic retail investor is shaken.

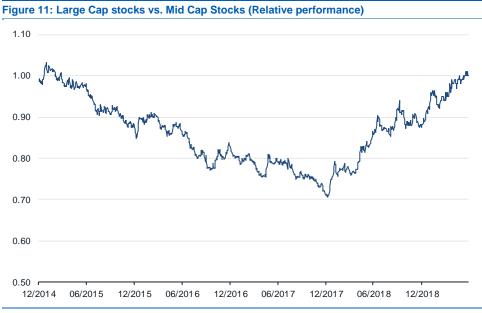


Source: Central Statistics Office, India



Source: Ocean Dial

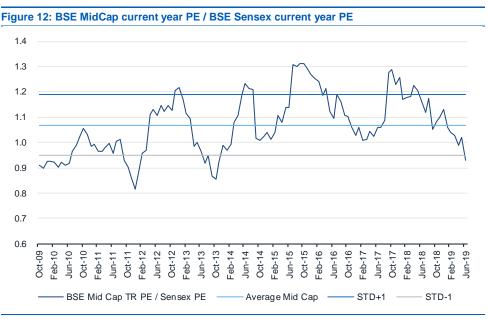
Post a surge in in 2017, valuations for mid and small cap stocks tumbled in 2018. As of the end of June 2019, all the excess performance that had been generated by the BSE MidCap Index vis-à-vis the BSE 30 Sensex since the beginning of 2015 had been eroded.





While Narain was cautious about valuations the fund is run on a fully-invested basis. Thus, the level of cash in the portfolio rarely tends to exceed 5% of net assets, though the cash level as at the end of June 2019 was at 7.3%. While he is keen to add to several of IGC's holdings he is conscious about the short-term macro-economic headwinds as well.





Source: Bloomberg, Ocean Dial

Based on analyst expectations the S&P BSE MidCap Index is trading at 22x June 2019 earnings and 17.3x Dec 2019 earnings. While the earnings growth trajectory for the second half of 2019 may be somewhat optimistic, it is clear that the premium that the midcap stocks were trading at has disappeared. Historically, there have been periods where the midcap index has traded at a discount to the large cap index, we believe that over the medium to long-term we should see better performance from the midcap index. Over the last ten years, the total returns from the midcap index has been slightly higher than that of the large cap index.

The financial sector in India is under stress despite high overall levels of liquidity. The concerns about IL&FS and related companies has had a negative impact on infrastructure lending and the overall NBFC sector. As public sector banks had been struggling for the past few years to address the issue of NPLs on their books, NBFCs were a major source of funding for a number of sectors including real estate.

The liquidity concerns have further curbed lending and investments have slowed as a consequence. This is likely to lead to GDP growth slowing to c.6.5% as per latest estimates. Narain believes that the reforms instituted by the Modi government and previous governments have laid the foundation for a higher rate of growth, in the medium to long-term. In order to reap a demographic dividend India needs to continue the process of investing in human capital and infrastructure. He believes that the re-election of the BJP introduces a significant degree of certainty in the decision making process. While Narain believes that investment in infrastructure and manufacturing is likely to be one of the key areas of focus of the BJP government he is still careful about direct exposure to the infrastructure sector choosing instead to use select cement manufacturers and other sectors to benefit from this investment in infrastructure.

With an entrepreneurial culture, strong bench strength in managerial talent and a broad range of investible sectors many of which are globally competitive, mid-cap stocks in India



are the ideal hunting ground to create a portfolio of companies that Narain refers to as 'compounding machines'.

Narain has been involved with the fund since October 2011. The fund looks to invest predominantly in mid-cap companies that operate in markets where they can defend and grow their earnings and translate these into cash returns on investment. The team, led by David Cornell, the CIO at Ocean Dial Asset Management, has instituted a strong focus on liquidity that should allow the fund to exit positions quickly should the fundamentals deteriorate. In practice, turnover is low (13% per annum since 2013) as most of the 30-40 stocks that constitute the portfolio have tended to be "compounding machines", delivering consistent long-term earnings growth. The team tends to use cash flow models for companies, which generally go back as far as ten years, and typically monitors about 300 names.

The portfolio is entirely driven by bottom-up stock selection. Thus, the sector representation in the fund is a derivative of the stock selection process. Equally, as part of the risk management process the team will limit aggregate exposure to any given industry. The management team will typically use downside volatility to exploit irrational behaviour. While valuations tend to be significantly higher than those typically encountered in an emerging market portfolio, Narain believes that this can be justified by the quality of the companies in the portfolio and the long-term sustainability of the businesses. He is happy to pay higher multiples where he has reasonable visibility on earnings that might grow significantly.

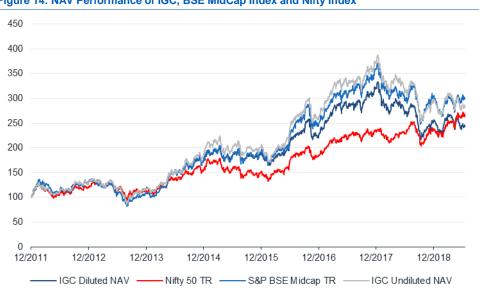
Figure 13: IGC Top Ten Holdings P/E , P/ABV and % earnings growth as at 30 June 2019							
Portfolio Company	% of	P/E	P/E	P/ABV	P/ABV	% Earnings	% Earnings
F	Portfolio	FY20e	FY21e	FY20e	FY21e	Growth FY20e	Growth FY21e
Federal Bank	5.7	13.1	10.4	1.5	1.3	31.6	26.3
City Union Bank	5.2	20.3	17.2	2.9	2.5	12.4	18.2
Tech Mahindra	4.7	13.5	12.2	2.7	2.4	8.1	10.8
NIIT Technologies	4.5	17	14.8	3.5	3	19.5	14.7
Kajaria Ceramics	4.0	30.9	25.1	5.4	4.7	34.3	22.9
PI Industries	3.9	31	25.2	6	5	27.5	23.1
Divi's Laboratories	3.6	27.8	23.8	5.3	4.6	14.5	16.9
Jyothy Laboratories	3.5	26	22.2	4.1	3.8	9.4	17.0
Berger Paints India	3.3	48.8	40.7	11	9.6	26.8	20.0
IDFC Bank	3.2	27.2	22.1	1.1	1.1	N/A*	22.6
Portfolio Average		15.7	12.5	1.9	1.7	27.2	25.3
BSE MidCap Index (INR)	18.0	15.5	2.4	2.1	25.4	5.3
BSE SmallCap Index (IN	IR)	15.5	13.2	2.2	1.9	3.2	18.0

Source: Company Data; Shore Capital Markets, IDFC Bank earnings growth NA due to impact of merger



NAV Performance of IGC

In order to analyse the performance of IGC we believe that we need to look at the undiluted NAV performance of IGC. The difference between diluted and undiluted performance occurs as a consequence of a historic subscription share issue in IGC, which was concluded in 2016 and does not impact long-term shareholder total returns. We observe that since December 2011, IGC and the BSE MidCap Index have outperformed the large cap index. However, since December 2017, IGC and the MidCap Index have underperformed the large cap index substantially. We would note that despite the underperformance since 2017, the undiluted performance of IGC is still better than that of the large-cap index.





Source: Company Data, Morningstar, Shore Capital estimates

While stock specific issues have been part of the problem, the portfolio itself has been derated substantially and now offers an interesting risk reward proposition, in our opinion. IGC's portfolio consists of a combination of small and mid-cap stocks. Since the beginning of the year, several of the long-term holdings of IGC have come under pressure, even though the fundamental investment thesis remained intact in these companies.

We have been in regular contact with Narain and the team at Ocean Dial about the issues with the individual companies. In our opinion, the investment management process remains robust and the long-term opportunity is extremely attractive.

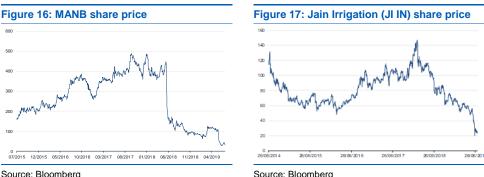
Figure 15: IGC and peer group mkt cap (£m), gearing, discount, NAV TR performance (%)						
	Mkt Cap	Net Gearing	Discount	1 Year	3 Year	5 Year
Aberdeen New India (ANII)	306.6	104	-9.5	5.4	33.3	99.4
Ashoka India Equity (AIE)	62.1	99	4.2	9.7		
IGC (Diluted)	93.4	95	-13.4	-9.8	11.4	58.8
IGC (undiluted)	93.4	95	-13.4	-9.8	13.4	84.2
JPMorgan Indian (JII)	813.6	102	-9.5	4.5	23.9	82.5

As at 17 July 2019, Source: Morningstar, Ocean Dial, Shore Capital calculations

Recent performance detractors in the portfolio include stocks like J&K Bank (JKBK IN), Yes Bank (YES IN), Jain Irrigation (JI IN) and Manpasand Beverages (MANB IN). In a couple of these cases there have been instances of fraud, while in others like JI and YES, the NBFC crisis has had a major role.



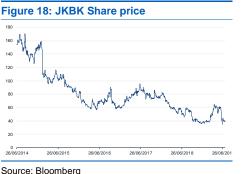
At MANB the auditor had resigned in 2018, which caused a sharp decline in the share price. Subsequently, individuals closely associated with the founder of the company have been arrested for evading some of the taxes that MANB was supposed to be paying. The newly appointed auditor has resigned as well leaving the company in a precarious position. The shareholder register of the company included a private equity investor as well as other institutional investors and Narain has been in touch with them about how to bolster the prospects for the company. Narain believes that the franchise remains strong and there is a reasonable probability that the company is acquired given its brands.



Source: Bloomberg

Jain Irrigation (JI IN) is India's largest micro irrigation company and one of the largest food processing companies (onion dehydration/mango processing). It also has a large pipes business which is used for micro irrigation as well as water irrigation. The micro irrigation and food processing businesses are working capital intensive. Despite this, JI has been focussed on deleveraging with its net Debt/EBIDTA reducing from 4.3x in FY16, to 3.7x in FY18, and working capital reducing from 148 days to 125 days in FY18. The net debt/ EBIDTA was expected to reduce further to 3x in FY19. However, due to the recent elections the working capital requirements increased to 145 days and consequently net debt/EBDITA increased to 5x, which was disappointing. JI has been a long-term holding in the fund but the disappointment in the results had led Narain to consider reducing his position.

However, the share price has already fallen substantially as a consequence of the liquidity crisis across the economy, which has been triggered by the default of a non-bank finance company (NBFC). The liquidity crunch shows no signs of abating as fixed income funds saw significant outflows in June 2019, as Dewan Housing Finance Ltd (DEWH IN), delayed debt payments in June. Many of the NBFCs had lent to unlisted Indian business houses with share pledges of their main listed entities as collateral. As a result, shares of all companies where there are high promoter pledges have been falling as there are fears that these NBFCs will invoke their pledges and sell in the market. JI is one of several holdings in the IGC portfolio which has been affected by the concerns about pledges by the promoters.





Source: Bloomberg



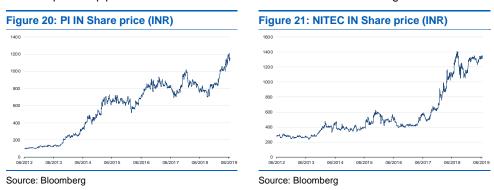
YES suffered an initial decline when the Reserve Bank of India (RBI) decided not to extend the tenure of the CEO Rana Kapoor as there was a divergence between the Bank's disclosure of NPAs and the regulator's assessment of its asset quality. YES subsequently recruited the ex-Head of Deutsche Bank in India as its new CEO and also revamped its Board. Recently the market has become concerned about the bank's exposure to the NBFC sector and the stock trades at a discount to book value. Narain believes that YES is looking attractive at a discount to book value and may add to the position.

In the case of JKBK, senior management has been changed following accusations of impropriety. The majority shareholder is the state government and new management has been put in place. This bank is critical to the economic progress of the state of Jammu and Kashmir. While the bank now trades at 0.33x historic book value, investors are cautious as the new management may write off several loans, impacting book value. Narain remains confident that while these issues may impact the company in the short-term, the long-term strength of the franchise and the valuation of the company makes this a compelling long-term investment opportunity.

While the fundamentals have deteriorated in some of the cases mentioned earlier, Narain attributes a large portion of the decline in the NAV since the beginning of the year to sharp falls in the price of several other companies in the portfolio which have been held in the portfolio for a long time and where the fundamental investment thesis remains unchanged. In several of these cases the fear of pledged shares of the promoter of the company acting as an overhang on the share price has been the culprit. In other cases, it has been the lack of liquidity combined with a forced seller. Narain believes that as the NBFC crisis eases, we should see the share prices of these companies recover and broader sentiment in the mid-cap space improve. On a portfolio level, Narain believes that most of the companies are poised to witness significant growth in earnings.



Several other companies in the portfolio have been consolidating for a while and are showing signs of breaking out. For example, PI Industries (PI IN), which a leading agrochemical company in India, has been in the portfolio since 2013 has had a period of strong growth. The two main lines of business are domestic agrochemicals and custom synthesis and manufacturing business. In the last three years growth has been subdued due to an inventory glut in global agrochemicals. However, the company has added several new molecules during that period and these are now driving strong growth and the company has a robust product pipeline. PI trades at 31x March 2020 consensus earnings estimates.



Another company that entered the portfolio in 2013, NIIT Technologies (NITEC IN), has been a strong performer. A midcap IT services company based on niche sectors of travel & transportation as well as non-life insurance, it competes effectively with the tier -1 players in its focused verticals. A new CEO has revitalised the sales engine. The restructuring of sales has positively impacted deal wins. NITEC trades at 17x current year (FY2020) earnings estimates as per Bloomberg estimates.

As discussed earlier, several of IGC's holdings have been negatively impacted because of the de-rating of companies where the founders had pledged their shares. This has led to the portfolio itself getting de-rated even though the fundamentals for most of the companies in the portfolio remain relatively robust. Narain estimates that the average stock in the portfolio was trading at 20x March 2019 earnings estimates. The average P/E for the portfolio, based on March 2020 earnings estimates was 15.7x as at the end of June 2019.

Narain is confident that companies in the portfolio are poised to witness substantial earnings growth in the next twenty-four months. As at 31 May 2019, the underlying aggregate portfolio earnings have compounded at c.22% in INR terms since FY 2015. Narain expects this to improve to 27% for the current financial year before declining to 25% for the financial year ending March 2021.

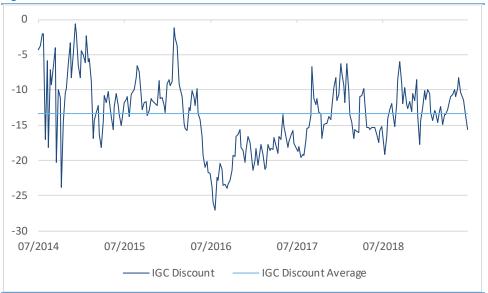
IGC's portfolio is trading at an attractive multiple and should the projected earnings growth materialise, we would expect IGC to significantly outperform the mid and large cap indices. IGC has been negatively impacted by several one-off negative shocks. The management of IGC believes that it is unlikely that we will see a similar situation being repeated and would expect the NAV of the portfolio to track or exceed earnings growth in the portfolio over the medium term.



IGC Discount

We note that IGC is trading at a discount (14%) that is slightly wider than its recent average discount range and the peer group. We expect IGC's relative performance to improve and mid-cap stocks in India to reflect the earnings growth of the companies in question. We would expect the IGC's discount to contract from current levels if these events were to occur.





Source: Bloomberg

Conclusion

While the decline in the NAV of IGC is disappointing, we would argue that the bulk of the decline has been as a consequence of issues not related to the fundamentals of the underlying companies. The Indian equity market is facing short-term headwinds and small and mid-cap stocks are at the epicentre.

Given the long-term growth prospects of the economy, the medium -term earnings growth prospects of the portfolio and the valuation of the portfolio relative to both history and the BSE MidCap Index we view IGC as having the potential to deliver strong NAV returns over the medium term. The recent widening of the discount should allow investors to establish exposure at relatively attractive levels and we expect a contraction in discount to boost returns for shareholders.



Key Risks

The principal risks associated with IGC include the following:

- Premium/discount of IGC may be volatile
- India is a developing economy and investors should anticipate a higher degree of volatility in the equity market because of a combination of macro-economic factors.
- The Trust has a substantial investment in mid and small cap companies, which can be more volatile than the large cap indices.
- Even though the fund is sterling denominated the underlying holdings are in India and investors will be exposed to foreign exchange fluctuations, which would impact the NAV.

Returns for investors in Indian equity markets may be impacted by taxation on foreign investors.



CONFLICTS OF INTEREST

Shore Capital maintains a Conflicts Policy which explains how conflicts are managed. A summary of the Conflicts Policy is available at www.shorecap.co.uk. For details of potentially relevant conflicts of interest (if any) on a specific stock whether disclosed in this research report or not, please refer to the following table or contact Shore Capital's compliance department on 020 7408 4050

Company	Disclosures	Date	Recommendation
India Capital Growth Fund +	1,3,4,5,9,13	15 Apr 19	House Stock

1 Shore Capital acts as Broker to the company

- 2 Shore Capital acts as Nomad to the company.
- 3 Shore Capital makes a market in the company's shares.
- 4 Shore Capital or an affiliated company has in the past 12 months acted as corporate finance adviser or has provided investment banking services to the company for which it either pays or receives compensation.
- 5
- Shore Capital or an affiliated company has in the past 12 months led or co-managed a publicly disclosed offer of securities of the company. The company held 5% or more of the issued share capital of Shore Capital Group Limited at the end of the last calendar month. Shore Capital and/or the analyst and/or the sales person who produced the recommendation owns a 0.5% or more net long position in the company's shares. Please contact 6 7
- Shore Capital's compliance department for further information.
- 8 Shore Capital and/or the analyst and/or the sales person who produced the recommendation owns a 0.5% or more net short position in the company's shares. Please contact Shore Capital's compliance department for further information.
- 9 Shore Capital is party to an agreement with the company relating to the production of research although the timing and content of the research is exclusively the preserve of the relevant analyst(s). The contributing analyst(s) has received or purchased shares of the company prior to a public offering of those shares. Details of the price and date of the acquisition of the
- 10 shares is available by contacting Shore Capital's compliance department.
- 11 The Sales/Research Analyst responsible for this investment recommendation may have his/her remuneration linked to investment banking transactions performed by Shore Capital.
- 12 A director, officer or employee of Shore Capital or a person closely associated to him/her, is an officer, director, or serves as an adviser or board member of the issuer. Where this person is the person responsible for this investment recommendation or a person closely associated with them, this will be indicated. Shore Capital is engaged to provide Corporate Access services to the issuer
- 13
- 14 Any other specific disclosures

^ Independent Research:

This is independent research. The analyst who has prepared this research is not aware of Shore Capital Stockbrokers Limited and/or another member of the Shore Capital group ("Shore Capital") having a relationship with the company covered in this research report and/or a conflict of interest which is likely to impair the objectivity of the research and this report should accordingly be viewed as independent.

+ Non-Independent Marketing Communication: This is a non-independent marketing communication. The analyst who has prepared this report is aware that Shore Capital Stockbrokers Limited and/or another member of Shore Capital has a relationship with the company covered in this report and/or a conflict of interest which may impair the objectivity of the research. Accordingly the report has not been prepared in accordance with legal requirements designed to promote the independence of investment research and is not subject to any prohibition on the dealing ahead of the dissemination of investment research.

REGULATORY DISCLOSURES

It is the policy of Shore Capital Stockbrokers Limited not to make recommendations on companies for which it acts in an advisory capacity. Where this is the case, research reports refer to "House Stock". The reference to "Price" on the front cover of formal research reports is to the current price as at the date of the research report. The date and time when the production of the report is completed is the date and time stated on the relevant report.

Recommendation History: For a list of all research recommendations of Shore Capital analysts and sales persons disseminated in the previous 12 months, please contact compliance@shorecap.co.uk or your usual Shore Capital contact.

Stock Recommendation Definitions:

Buy 10%+ absolute performance within 3-months or otherwise as specified.

Hold +/- 10% absolute performance on a 3-month basis or otherwise as specified. Sell -10% absolute performance on a 3-month basis or otherwise as specified.

Valuation, Methodology and Assumptions:

For a summary of the basis of valuation, methodology and/or underlying assumptions used to evaluate the company covered in this research report, please click on the following link http://shorecap-disclosures.co.uk/methodology/methodology.pdf or contact your usual analyst or sales person at Shore Capital. For information on changes in valuation, methodology or underlying assumptions related to this research report (if any) please contact your usual analyst or sales person at Shore Capital.

Proprietary Models: Shore Capital analysts typically utilise proprietary models to produce research reports. Information on the specific proprietary models used for the company or companies covered in this research report is available by contacting your usual analyst or sales person at Shore Capital

Research Distribution Shore Capital Stockbrokers covers 173 "non-house" stocks. There is a Buy recommendation on 84 (49%) stocks, a Hold recommendation on 60 (35%) stocks, a Sell recommendation on 10 (6%) stocks. Shore Capital Stockbrokers covers 259 stocks (non-house and house). The breakdown above only applies to 'non-house' stocks. Lead Analyst: The lead analyst with respect to each research item is the first and most prominent name. Please note that more than one analyst may work on a specific research item.

Planned Frequency of Updates: Recommendations in Shore Capital research reports are kept under constant review. As such, there is no formal timetable for the review of such recommendations



DISCLAIMER

The issue of this report is not necessarily indicative of long term coverage of the stock. Hence, updates may or may not be issued in the future. This report is published solely for informational purposes and is not to be construed as a solicitation or an offer to buy or sell any securities, or related financial instruments. It does not constitute a personal recommendation as defined by the Financial Conduct Authority ("FCA") or take into account the particular investment objectives, financial situations or needs of individual investors. The recipient of this information must make their own independent decisions regarding any securities, or financial instruments mentioned in this report. The information above is obtained from sources considered reliable. However, the accuracy thereof cannot be guaranteed by us. Shore Capital or any of its associated companies (or

The information above is obtained from sources considered reliable. However, the accuracy thereof cannot be guaranteed by us. Shore Capital or any of its associated companies (or its or their employees) may from time to time hold positions in the above equities as principal, and may also perform corporate advisory services for these companies. Share prices can go down as well as up and past performance is not necessarily a guide to the future. Some investments may require you to pay more money than the cost of the investment. The value of, or income from, any investments referred to in this report may fluctuate and/or be affected by changes in exchange rates. Levels and bases of taxation may change.

This document may not be reproduced or further distributed to any person (including the media) or published in whole or in part, for any purpose. The material in this document is not intended for distribution or use outside the European Economic Area or Switzerland (with the exception of the United States and Ontario and Quebec) and may not be published, distributed or transmitted to persons in Japan, other Canadian provinces or Australia. This material is not directed at you if Shore Capital is prohibited or restricted by any legislation or regulation in any jurisdiction from making it available to you.

In the United Kingdom this document is being distributed only to, and is directed only at, persons who are (i) investment professionals falling within article 19(5) of the Financial Services and Markets Act 2000 (Financial Promotion) Order 2005 (as amended) (the "Order") or (ii) high net worth entities falling within articles 49(2)(a) to (d) of the Order or (iii) any other persons to whom it may be lawfully communicated (all such persons being referred to as "relevant persons"). This document is addressed only to, and directed only at, relevant persons and qualified investors within the meaning of the Prospectus Directive (2003/71/EC, as amended) and must not be acted on or relied on (i) in the United Kingdom, by persons who are not both relevant persons and qualified investors or (ii) in any Member State of the EEA other than the United Kingdom, by persons who are not qualified investors. Any investment or investment activity to which this communication relates is available only to, and any invitation, offer or agreement to subscribe, purchase or otherwise acquire any securities referred to in this document will be engaged in only with, in the United Kingdom, relevant persons who are also qualified investors, and in any Member State of the EEA other than the United Kingdom, by persons or otherwise acquire any securities referred to in this document will be engaged in only with, in the United Kingdom, relevant persons who are also qualified investors, and in any Member State of the EEA other than the United Kingdom, qualified investors.

The views expressed in this document accurately reflect the research analyst's personal views about any and all of the subject securities and the company on the date of this document. Any opinion or estimate expressed in this document is subject to change without notice. Shore Capital may act upon or use the information or a conclusion contained in this document before it is distributed to other persons. None of Shore Capital Stockbrokers Limited or any member of Shore Capital, or any of its or their directors, officers, employees or agents accept any responsibility or liability whatsoever for any loss however arising from any use of this document or its contents or otherwise arising in connection therewith. By accepting this document, you agree to be bound by the foregoing limitations.

this document, you agree to be bound by the foregoing limitations. The following applies if the company is quoted on "AIM" – defined as the AIM Market of the London Stock Exchange. AIM is a market designed primarily for emerging or smaller companies and the rules of this market are less demanding than those of the Official List of the UK Listing Authority, consequently AIM investments may not be suitable for some investors. Liquidity may be lower and hence some investments may be harder to realise.

DISTRIBUTION IN THE UNITED STATES

This investment research is prepared and distributed in the United States by Shore Capital Stockbrokers Limited (Shore Capital) and, in certain instances, is distributed on behalf of Shore Capital by Enclave Capital LLC (Enclave), a U.S.-registered broker-dealer, only to major U.S. institutional investors, as such term is defined by Rule 15a-6 under the U.S. Securities Exchange Act of 1934, as amended, and as interpreted by the staff of the U.S. Securities and Exchange Commission (SEC). This investment research is not intended for use by any person or entity that is not a major U.S. institutional investor. If you have received a copy of this research and are not a major U.S. institutional investor, you are instructed not to read, rely on or reproduce the contents hereof, and to destroy this research or return it to Shore Capital or to Enclave. Analyst(s) preparing this report are employees of Shore Capital who are resident outside the United States and are not associated persons or employees of any U.S.-registered broker-dealer. Therefore, such analyst(s) are not subject to Rule 2711 of the Financial Industry Regulatory Authority (FINRA) or to Regulation AC adopted by the SEC which, among other things, restrict communications with a subject company, public appearances and personal trading in securities by a research analyst. Any major U.S. institutional investor wishing to effect transactions in any securities referred to herein or options thereon should do so by contacting a representative of Enclave. Enclave is a broker-dealer registered with the SEC and a member of FINRA and the Securities Investor Protection Corporation. Its address is 375 Park Avenue, Suite 2607, New York, NY 10152 and its telephone number is 646-454-8600. Shore Capital is not affiliated with Enclave or any other U.S.-registered broker-dealer.

DISTRIBUTION IN CANADA

Shore Capital avails itself of the international dealer exemption from registration as a dealer in Canada in the provinces of Ontario and Quebec. Under Canadian securities regulations, Shore Capital is limited to providing research and brokerage services to permitted clients in those provinces. By accepting to receive research reports or brokerage services from Shore Capital, you represent that you qualify as a permitted client under Canadian securities regulations. If you would like to amend your communication preferences please contact your Shore Capital representative, or alternatively, should you wish to unsubscribe from all email communications you can do so by emailing unsubscribe@shorecap.co.uk

Shore Capital Stockbrokers Ltd. is authorised and regulated by the Financial Conduct Authority. Member of the London Stock Exchange Shore Capital is a trading name for both Shore Capital Stockbrokers Limited FRN: 124784 and Shore Capital and Corporate Limited FRN 146629 Registered in England and Wales at Cassini House, 57 St James's Street, London, SW1A 1LD. Registered No. 01850105. Member of the Shore Capital group

©2019 Shore Capital Stockbrokers Limited



Contacts

Simon Fine

Chief Executive Officer

+44 (0)20 7468 7950 simon.fine@shorecap.co.uk

Dr Clive Black

Head of Research

+44 (0)151 600 3701 clive.black@shorecap.co.uk

Dru Danford

Head of Corporate Advisory

+44 (0)20 7468 7905 dru.danford@shorecap.co.uk

Malachy McEntyre

Head of Corporate Broking

+44 (0)151 600 3710 malachy.mcentyre@shorecap.co.uk

Nick Conyerd

Head of Market Making

+44 (0)20 7647 8135 nick.conyerd@shorecap.co.uk

Simon Wickham

Head of Sales +44 (0)20 7647 8161 simon.wickham@shorecap.co.uk

David Simmons

Head of Sales Trading

+44 (0)20 7647 8126 david.simmons@shorecap.co.uk

London Office

Cassini House 57 St James's St London SW1A 1LD T: +44 (0)20 7408 4080

Liverpool Office

The Corn Exchange Fenwick Street Liverpool L2 7RB T: +44 (0)151 600 3700 Edinburgh Office

76 George Street 2nd Floor Edinburgh EH2 3BU T: +44 (0)20 7079 1670